

By Peter Strachan





First published in StockAnalysis Issue 3, Volume 14 - 15 January 2017.

Norwest (NWE)

FUNDS XANADU PROSPECT DRILLING

Capital Structure						
Code	NW	/E				
Shares	2	2674.4	m.			
Options		80.0	Av @ .024 cts			
	27	754.4				
Price	\$0.	004				
Market Cap	\$	10.7				
Cash (est)	\$	0.8				

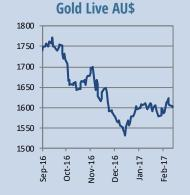
Recommendation: Triangle offers massive leverage to success.

Norwest and Triangle represent speculative buys for upcoming drilling at Xanadu. Triangle is supported by its 57.5% ownership of the nearby Cliff Head oilfield, whose infrastructure could be critical for low cost development and production from any discovery at Xanadu.

Norwest Energy (NWE: ASX) has fully farmed out an estimated \$5.25 million cost of drilling the Xanadu oil prospect in TP-15.

Drilling in H2 `17 will involve a deviated well from onshore to about 2 kilometres offshore. Well sorted Permian sediments of Dongara sandstone represent the prime target at a depth of 800 metres and then on to test secondary targets in the deeper, fluvio-deltaic Irwin River Coal Measures and regressive marine sands of the High Cliff Sandstone, which are both productive in other parts of the basin.

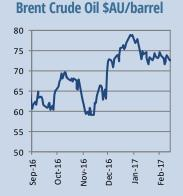
The company assumes a generous, 50% recovery factor for an estimated 320 million barrels of oil in place to calculate a target of 160 mmbbls of recoverable oil, but StockAnalysis prefers to err on the side of caution, applying a 20% factor to deliver an estimated prize of 64 mmbbls in total.





All Ordinaries







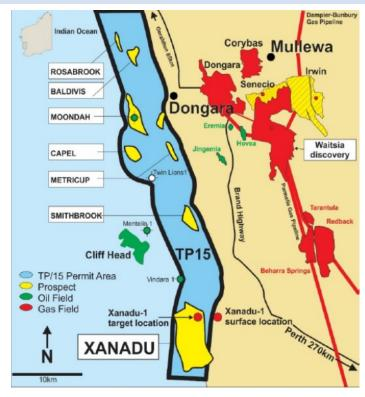


Probabilities success Xanadu are quite low, ranging from 6% to 14%, because the prospect is only defined by some 2D seismic data plus gravity data. Acquiring 3D seismic data at the shallow locations Xanadu is difficult, so drilling is progressing the on geological information available.

Norwest aims to control drilling costs by linking in with an appraisal programme planned by AWE at the Waitsia gas project during Q2 '17. This reduce mobilisation costs for the joint venture.

Norwest has attracted funding from the 3C Group, an East coast family office that is seeking to gain exposure to the energy industry. 3C will match Triangle (TEG: ASX), paying 40% of drilling costs to earn a 30% interest while Transerv has committed to pay 20% to earn 15%.

Transerv previously took a placement of 100 million NWE shares to gain a 3.7% holding, which translates additional 0.9% exposure to Xanadu. The 3C Group has also entered into a share placement agreement with NWE, subscribing for 208 shares at 0.24 cents plus 60 million, one year options with the same exercise price.



Target	Prospect	POS	1	NPV	
	mmbbl	Bcf	%		\$m
Xanadu Dongara	5	0	14%	\$	69
Xanadu IRCM	35	0	13%	\$	503
Xanadu Highcliff	24	0	6%	\$	343
In-ground Value Assumptions					
Oil \$A/bbl	\$ 14 /	/bbl			
gas \$/GJ	\$ 0.75	/GJ			
Discovery Value ner share	NIME	TCV	TEC		

Discovery value per silare	IN VV C	151	IEU
Post farmdown equity	25%	15%	30%
Xanadu Dongara	\$ 0.005	\$ 0.012	\$ 0.135
Xanadu IRCM	\$ 0.039	\$ 0.090	\$ 0.987
Xanadu Highcliff	\$ 0.026	\$ 0.061	\$ 0.673
Total Risk Adjusted Value	\$ 0.007	\$ 0.016	\$ 0.172
Current Price	\$ 0.004	\$ 0.012	\$ 0.037
Discovery Leverage per share	1756%	1365%	4852%
C			

Source: Strachan Corporate

CONTACT

Peter Strachan: Peter@stockanalysis.com.au www.stockanalysis.com.au

Pex Publications: oilinfo@pex.com.au www.pex.com.au

> PO Box 813, Mt Lawley, WA 6929 Tel: 08 9272 6555 Fax: 08 9272 5556

Small research operations/investment publications like StockAnalysis depend on the cooperation of their subscribers to stay in business. If you pay for and value the information we provide please don't copy StockAnalysis to others.

Disclaimer

Disclaimer

The information or advice (including any financial product advice) herein is believed to be reliable and accurate when issued however, Strachan Corporate Pty Ltd ABN 39 079812945; AFSL 259730 ("Strachan"), does not warrant its completeness, reliability or accuracy. Strachan, its Directors and their Associates from time to time may hold shares in the securities mentioned in this report and therefore may benefit from any increase in the price of those securities.

Opinions and estimates constitute Strachan's judgment. The author certifies that the views expressed in this document accurately reflect the analyst's personal views about the subject company and are subject to change without notice. Strachan, its officers, agents and employees exclude all liability whatsoever, in negligence or otherwise, for any loss or damage relating to this document to the full extent permitted by law. This material is not intended as an offer or solicitation for the purchase or sale of any financial instrument. The investments and strategies discussed herein may not be suitable for all investors. In preparing such general advice no account was taken of the investment objectives, financial situation and particular needs of a particular person. Therefore, before acting on the advice, you should consider the appropriateness of the advice, having regard to your objectives, financial situation and needs. There may be a product disclosure statement or other offer document for the securities and financial products we write about in StockAnalysis. You should obtain a copy of the product disclosure statement or offer document before making any decision about whether to acquire the security or product. If you have any doubts you should contact your investment advisor. The investments discussed may fluctuate in price and changes in commodity prices and exchange any doubts you should contact your investment advisor. The investments discussed may fluctuate in price and changes in commodity prices and exchange rates may have adverse effects on the value of investments.

Recent Strachan Corporate commissioned research or corporate advisory services have been supplied to the following companies, for which it has received a fee. Xstate, Rox Resources, Rawson Resources, Incremental Oil & Gas, Peel Mining, Mining Projects Gp, Horizon Oil, Kingston Resources, Aurora Minerals, Real Energy Jacka, Carnarvon Petroleum, Lion Energy, FAR Ltd, Galaxy Resources. In addition, over that period Strachan Corporate has delivered lectures at several Universities, provided expert witness statements and confidential financial services and advice to listed companies, several private investment companies and institutions as well as private investors. Disclosure of interests in these confidential actions by Strachan Corporate is only appropriate should Strachan Corporate determine a potential for conflict of interest.

The author has small holdings in shares of SUN, SGC, modest holdings in IGO, AZZG, TDO, SRI, ADX, ANZ, NAB, PTM, FAR WSA & WPL and larger holdings in RFX, AWE, FZR, RIC, HAV, IDR.



SUBSCRIBE NOW FOR ONLY \$450 AUD

YOUR WEEKLY MARKET ANALYSIS

StockAnalysis is a weekly evaluation of the companies most likely to provide a healthy return on your investment. Presented by respected analyst Peter Strachan, BSc, SF Finsia. StockAnalysis aims to help you outperform the market by identifying undervalued, growth companies with a focus on the energy sector.

- Assessment of the big issues facing the stock market
 - Stock recommendations with specific analysis
 - Company analysis and performance results
 - Comment on economic environment
 - Takeovers, mergers and new floats
 - Stocks to watch

SUBSCRIBE NOW

Subscribe online at www.stockanalysis.com.au or fill out the form below and either fax it to us at **+61 8 9272 5556**, scan and email to **info@stockanalysis.com.au**

Yes, I would like to subscribe to StockAnalysis

Your StockAnalysis will be available via the website with a secure login.

I would like to subscribe for:	12 months (\$450): 🔲	6 months (\$250):	3 months (\$150):			
Name:						
Address:						
Phone no:	email:					
Where did you hear about StockAnalysis?:						
Promo code (if applicable):						
PAYMENT OPTIONS = EFT / Mastercard / Visa / Amex / Deposit to our account Please note that we do not accept cheque payments by mail. No additional fees are charged for credit card payments.						
Invoice me:						
Credit card:	MasterCard:	☐ Visa: ☐	Amex: □			
Card name:						
Card number:			Exp date:/			
EFT deposit: Bank: National Australia Bank, Melbourne Victoria 3000 Account: BSB: 083 004 Account # 56 951 8410 Account name Pex Publications Pty Ltd						
•••••	•					

Under the Pex Publications Pty Ltd (ABN: 59077704746) subscription policy, a person or corporation is defined as a single entity. A corporation representing multiple organisations may require multiple subscriptions. Prices subject to change. Subscribers to abide by Pex Publications terms and conditions and Australian copyright laws

Please fax to +61 8 9272 5556, scan and email to info@stockanalysis.com.au, call 1300 661 553, or go to: www.stockanalysis.com.au